Force

Bending beam up to 500 kg Model F3833

WIKA data sheet FO 51.22



Applications

- Hopper scales, industrial scales
- Price labeling scales
- Gravimetric feeder
- Laboratory technology
- Process industry



Special features

- Measuring ranges 0 ... 5 kg up to 0 ... 500 kg
- Completely welded bellows
- Ingress protection IP68

Bending beam, model F3833

Description

Bending beams are designed for static and dynamic measurement tasks. They determine the forces in a wide scope of applications.

These load cells are used in industrial weighing and laboratory as well as in the process industry.

The bending beams F3833 are made of stainless steel, which are particularly suitable for the application areas. The output signal is a mV/V signal.

Note

In order to avoid overloading, it is advantageous to connect the load cell electrically during installation and to monitor the measured value. The force to be measured must be applied concentrically and free of transverse force.

The bending beams are to be mounted on a level surface.

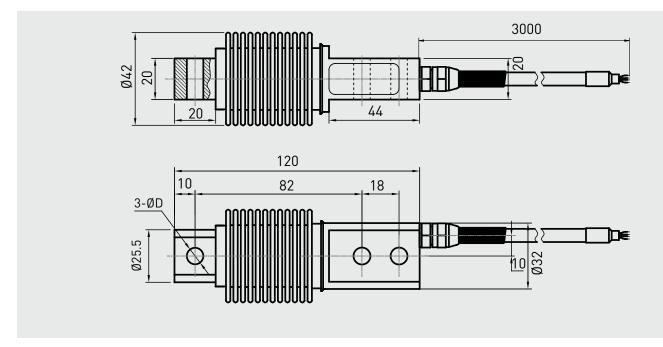




Specifications in accordance with VDI/VDE/DKD 2638

Model F3833	
Nominal load F _{nom} kg	5 / 10 / 20 / 30 / 40 / 50 / 75 / 100 / 150 / 200 / 250 / 300 / 500
Relative linearity error d _{lin}	± 0.02 % F _{nom}
Relative creep, 30 min.	±0.03 % F _{nom}
Relative reversibility v	$\leq \pm 0.02 \% F_{nom}$
Relative deviation of zero signal $d_{S, 0}$	±2 % F _{nom}
Temperature effect on zero signal TK_0	≤ ±0.03 %/10 °C
Temperature effect on characteristic value TK_{C}	≤ ±0.03 %/10 °C
Force limit FL	150 % F _{nom}
Breaking force F _B	200 % F _{nom}
Material	Stainless steel
Rated temperature range B _{T, nom}	-10 +60 °C
Operating temperature range $B_{T, G}$	-20 +80 °C
Input resistance R _e	$385 \pm 10 \Omega$
Output resistance R _a	$350 \pm 5 \Omega$
Insulation resistance R _{is}	≥ 5,000 MΩ/DC 100 V
Output signal (rated output) C _{nom}	2.0 ± 1 % mV/V
Electrical connection	Cable Ø 5 x 3,000 mm
Rated range of excitation voltage B _{U, nom}	10 V (max. 15 V)
Ingress protection (acc. to IEC/EN 60529)	IP68
Weight in kg	0.6
Certificate	Nominal loads from 050 kg to 0250 kg acc. OIML R60 – Edition 2000 (E) with accuracy class C3 certificated

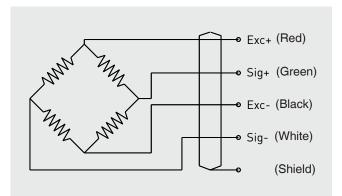
Dimensions in mm



Nominal load	Dimensions in mm
in kg	D
5 / 10 / 20 / 30 / 40 / 50 / 75 / 100 / 150 / 200 / 250	8.2
300 / 500	10.2

Pin assignment

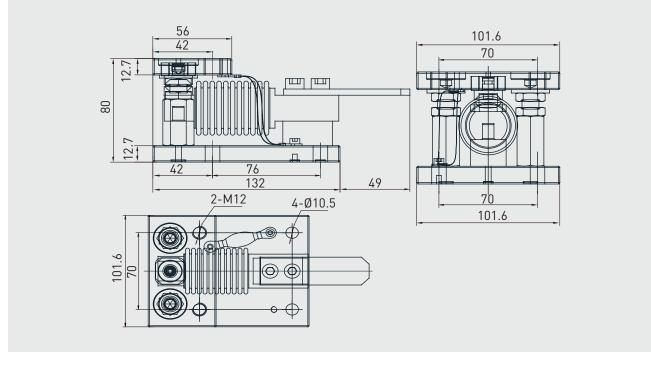
Electrical connection		
Excitation voltage (+)	Red	
Excitation voltage (-)	Black	
Signal (+)	Green	
Signal (-)	White	
Screen 🕀	Screen	



Accessory

Description	Order no.
Installation kit Material stainless steel Weight 2,4 kg	AZK03
Mounting options	
Tangential mounting Radial mounting Note: Junction box is required for trimming of a signal.	

Dimensions in mm



© 2016 WIKA Alexander Wiegand SE & Co. KG, all rights reserved. The specifications given in this document represent the state of engineering at the time of publishing. We reserve the right to make modifications to the specifications and materials.

WIKA data sheet FO 51.22 · 07/2019

Page 4 of 4



WIKA Alexander Wiegand SE & Co. KG Alexander-Wiegand-Straße 30 63911 Klingenberg/Germany Tel. +49 9372 132-0 Fax +49 9372 132-406 info@wika.de www.wika.de